SAMMILANI TEACHERS' TRAINING COLLEGE



FROM THE DESK OF PRINCIPAL

Dr. M. M. Chel, math_mmc@gmail.com

At the outset, I welcome all of you. It is my proud privilege to say some thing about this growing institution.

Teacher education has been considered as one of the crucial aspect of higher education. Different commissions and committees have focused on the introduction of quality teacher education in India. So there is need to have a critical look at the making and unmaking of teaching as a profession and teacher education as a discipline. Teachers are the explorers of hidden treasures lying in the hearts of the pupils. This role of teachers are unique and no person engaged in other occupation can perform this job. Moreover, there is a decided shift from traditional method of teaching to information and communication technology based teaching. To meet such challenges, the college is providing theoretical, practical, content-based methodology of teaching school subject, compulsory computer programme in its well equipped ICT laboratory for developing skills, competence, understanding and attitude required in effective transaction of prescribed curriculum and organising various kinds of co-curricular activities in the school. Such endeavour has brought forth excellent academic performances of the students in the University examination. In the B.Ed. Exam.-2011 of C.U., students of this college have occupied the 1st class first and joined sixth positions.

Considering all these positive factors, UGC has included the college $u/s 2(f) \oplus 12(b)$ of the UGC Act, 1956.

The College has opened IGNOU Study Centre (2896P) for offering B.Ed. and M.A. Education courses and was a partner institution (STTPI Code 7099) of Convergence Scheme of Distance Education Council.

I gratefully acknowledge the contribution of everybody in bringing up the institution.

Principal

Part 1 – Sub Part - A. Profile of the Institution

Part I A - 01)	Name and address of the institution				
Talt IA-01)			I TEACHERS' TRAINING COLLEGE	BADA	VHOI A
Sales in the set					INI IOLA,
Dout IA (12)		site Ul	LLY, MUKUNDAPUR, KOLKATA- 7 Di	00099	
Part I A - 02)					
			anittc.net		.0
Part I A - 03)	Addr	ess to:	r communication		00
					0.91
	a)	Princ			
		i)	Contact number		
Salts Prove Pri			a. Office telephone number : 03		
		14tin	b. Residence telephone number	: 033 2	4168792
			c. Mobile No 9433332021	0	
		ii)	Office Fax No 033 24264743		
		iii)	Email ID	0.13	
			a. Official : info@sammilanittc.n		
	1		b. Personal : mathmmc@gmail.c	om	
	b)		Principal		NT A
Calles and the		i)	Contact number		N.A
		14 Elin	a. Office telephone number		N.A
			b. Residence telephone num	ber	N.A
			c. Mobile No		N.A
		ii)	Office Fax No		N.A
Part I A - 04)		X	Email ID		N.A
C ALTERNATION DE CONTRA	1	i)	a. Official		N.A N.A
	-0				N.A N.A
Sally and the	4	Coor	b. Personal dinator		IN.A
	U.	i)	Contact number		
A I		1)	a. Office telephone number	033 7	426-4743
al'			b. Residence telephone number	055-2	420-4743
			c. Mobile No	083	30111838
C0,		ii)	Office Fax No		4264743
		iii)	Email ID	055 2	4204743
		<i>)</i>	a. Official		
STATE PROPERTY IN			b. Personal		
		1±ELU	. Terotian		#Farmers
Part I A - 05)	Locat	ion of	the Institution		
		i)	Urban 🗸		
		ii)	Semi-urban		
		iii)	Rural		
		iv)	Tribal		

Serie Sales	and the second
Part I A - 06)	Campus area in acres 2.211391
Part I A - 07)	Is it a recognized minority institution? Yes $$ No $$
Part I A - 08)	Date of establishment of the institution
	08 2005
Part I A - 09)	University to which the institution is affiliated
Part I A - 10)	Details of UGC recognition under sections
	$\begin{array}{c ccccccccccccccccccccccccccccccccccc$
SALA PART	
	12(B) MM YYYY 06 2012
Part I A - 11)	Type of Institution
	1. By funding
	i. Government ii. Grant-in-aid
	iii. Constituent
South a control of	iv. Self-financed
	v. Any other
	2. By Gender
2	i. Only for Men ii. Only for Women
c0/1	iii. Co-education
0.	3. By Nature
	i. University Dept
	ii. IASE
	iii. Autonomous College
	iv. Affiliated College
	v. Constituent College vi. Dept. of Education of Composite College
	vii. CTE

11. Does the University / State Education Act have provision for autonomy? If yes, has the institution applied for autonomy?

Yes

No √

12. Details of Teacher Education programmes offered by the institution:

S1	Level	Programme/	Entry	Nature of	Duration	Medium of
01	Lever	Course	Qualification	Award	Durution	instruction
	Dees			Certificate	In at the second second	22
i)	Pre- primary			Diploma		20
	printary			Degree		
1	Primary/			Certificate	(0)	
ii)	Elementary		- The second	Diploma		
	Elementary			Degree		
	Secondary/			Certificate	S	
iii)	Sr.		Province allocation	Diploma		
	secondary			Degree		
iv.	Post			Diploma		
2.31	Graduate	States and a		Degree	The Local Division	
v.	Other	A REAL PROFESSION	22	Certificate		NAMES TRANS
	Other		01	Diploma		
	(specify)	B.ED	Graduation	Degree	1 yr.	Beng / Eng

(Additional rows may be inserted as per requirement)

13. Give details of NCTE recognition (for each programme mentioned in Q.12 above)

Level	Programme	Order No. & Date	Valid	Sanctioned
	ACTORN STATE	South Mending Prov	upto	Intake
Pre-primary				
Primary/Elementary			Sauces .	
Secondary/				
Sr.secondary			12 11 11	
Post Graduate			3 102	
Other (creatifu)	B.ED	ERC/7.9.69.3/2006/3509	1000	100
Other (specify)		dated 4 th Oct,2006	mi and the	

(Additional rows may be inserted as per requirement)

B)	B) Criterion-wise inputs								
Cri	terion I: Curricular Aspects								
1.	Does the Institution have a stated								
	Vision	Yes		No					
	Mission	Yes	\checkmark	No					
	Values	Yes	\checkmark	No		5			
	Objectives	Yes	\checkmark	No		5			
			C	<i>ò</i> ,					
2.	a) Does the institution offer self-financed programme	e(s)?	Yes	\checkmark	No				
	If yes,	11			110				
	a) How many programmes?		1						
	b) Fee charged per programme		75	,000,	SVII-				
3.	Are there programmes with semester system		Y	es		11-1			
4.	Is the institution representing/participating in th	ne curi	riculu	m de	velop	ment/			

revision processes of the regulatory bodies?

Yes No √

If yes, how many faculty are on the various curriculum development/vision committees/boards of universities/regulating authority.

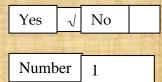
5. Number of methods options (programme wise)

D.Ed.	
B.Ed.	11
M.Ed. (Full Time)	
M.Ed. (Part Time)	
Any other (specify and indicate)	

6. Are there Programmes offered in modular form

No		
	2.2	
	INO	

7. Are there Programmes where assessment of teachers by the students has been introduced



8. Are there Programmes with faculty exchange/visiting faculty

Yes	 No	

Number 2

9. Is there any mechanism to obtain feedback on the curricular aspects from the

•	Heads	of	practice	teach	ing s	chool	s
					0		

- Academic peers
- Alumni
- Students
- Employers

And the second second	-		
Yes		No	

10. How long does it take for the institution to introduce a new programme within the existing system?



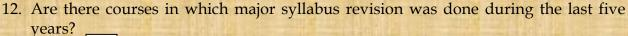
11. Has the institution introduced any new courses in teacher education during the last three years?

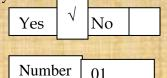
Number

No


 $\sqrt{}$

Yes





13. Does the institution develop and deploy action plans for effective implementation of the curriculum?



14. Does the institution encourage the faculty to prepare course outlines?



No

Criterion II: Teaching-Learning and Evaluation

1. How are students selected for admission into various courses?

- a) Through an entrance test developed by the institution
- b) Common entrance test conducted by the

University/Government


- c) Through an interview
- d) Entrance test and interview
- e) Merit at the qualifying examination
- f) Any other (specify and indicate)

(If more than one method is followed, kindly specify the weightages

2. Furnish the following information (for the previous academic year):

a)	Date of start of the academic year	01/07
b)	Date of last admission	31/07
c)	Date of closing of the academic year	15/05
d)	Total teaching days	176
e)	Total working days	220

3. Total number of students admitted



	М	F	Total	М	F	Total	М	F	Total
D.Ed.	11							11	
B.Ed.	36	71	107	12	16	28	24	55	79
M.Ed. (Full Time)									
M.Ed. (Part Time)	H								

Are there any overseas students?
If yes, how many?

Yes	No	

5. What is the 'unit cost' of teacher education programme? (Unit cost = total annual recurring expenditure divided by the number of students/ trainees enrolled).


- a) Unit cost excluding salary component 43,139
- b) Unit cost including salary component 64,395

(Please provide the unit cost for each of the programme offered by the institution as detailed at **Question 12** of profile of the institution)

6. Highest and Lowest percentage of marks at the qualifying examination considered for admission during the previous academic session

	C	Open	Reserved			
Programmes	Highest	Lowest	Highest	Lowest		
	(%)	(%)	(%)	(%)		
D.Ed.						
B.Ed.	70.164	36.667	59.797	20.57		
M.Ed. (Full						
Time)						
M.Ed. (Part		12 11 12 12		1 - Contraction		
Time)	A A A CONTRACTOR	12 1 1 1 1 X X	AL ACTING T	11 5 3 3 4 10		

7. Is there a provision for assessing students' knowledge and skills for the programme (after admission)?



9. Time allotted (in percentage)

Yes

Programmes	Theory	Practice Teaching	Practicum
D.Ed.	WITT THEY	S. A. La South P.	()
B.Ed.	60%	10%	30%
M.Ed. (Full Time)	Charles Street		10
M.Ed. (Part Time)			

10. Pre-practice teaching at the institution

a) Number of pre-practice teaching days

No

3	0
1	0

b) Minimum number of pre-practice teaching lessons given by each student

11. Practice Teaching at School

- a) Number of schools identified for practice teaching
- b) Total number of practice teaching days
- c) Minimum number of practice teaching lessons given by each student

	1.1.1	
1	2	
	000 100	- Here
4	0	
1.	CTO YEAR	
4	0	-

12. How many lessons are given by the student teachers in simulation and pre-practice teaching in classroom situations?

No. of Lessons In simulation	No. 10	No. of Lessons Pre-practice teaching	No. 10	

13. Is the scheme of evaluation made known to students at the beginning of the academic session?



 $\sqrt{}$

14. Does the institution provide for continuous evaluation?

No

Yes √

No

15. Weightage (in percentage) given to internal and external evaluation

Programmes	Internal	External
D.Ed.		10%
B.Ed.	65%	35%
M.Ed. (Full Time)		
M.Ed. (Part Time)		

16. Examinations

a) Number of sessional tests held for each paper 0

3

b) Number of assignments for each paper

17. Access to ICT (Information and Communication Technology) and technology.

	Yes	No
Computers		
Intranet		\checkmark
Internet		
Software / courseware (CDs)		
Audio resources	\checkmark	
Video resources	\checkmark	Straid Burgerstein
Teaching Aids and other related materials	V	
Any other (specify and indicate)Language Lab	\checkmark	

18. Are there courses with ICT enabled teaching-learning process?

The state	Yes		\checkmark	No	
Nun	nber	(01		

19. Does the institution offer computer science as a subject?

					#1										
	Yes		No		NIL I										
		1925		12 12											
	If yes,	is it c	offere	d as a	comp	oulsory o	or opt	ional	l pape	er?					
	Comp	ulsor	y		7	Option	nal	\checkmark							
				123	KI			31				AL.			S.
Criterion III: Research, Consultancy and Extension															

1. Number of teachers with Ph. D and their percentage to the total faculty strength

Number	40 %
--------	------

2. Does the Institution have ongoing research projects?

Yes No

Number

1 %

If yes, provide the following details on the ongoing research projects

Funding agency	Amount (Rs)	Duration (years)	Collaboration, if any
UGC	136500	2 YEARS	Education Dept. C.U

(Additional rows/columns may be inserted as per the requirement)

3. Number of completed research projects during last three years.

02

Yes

How does the institution motivate its teachers to take up research in education? (Mark

✓ for positive response and X for negative response)

- O Teachers are given study leave
- O Teachers are provided with seed money

No

- O Adjustment in teaching schedule
- O Providing secretarial support and other facilities $\sqrt{}$
- O Any other specify and indicate:- Provide academic support by the Principal and other members of the mentor group.
- 5. Does the institution provide financial support to research scholars?

6. Number of research degrees awarded during the last 5 years.

- Ph.D. 01
- b. M.Phil. 01
- 7. Does the institution support student research projects (UG & PG)?
 - Yes


a.

- 1
- 8. Details of the Publications by the faculty (Last five years)

No

	Yes	No	Number
International journals	\checkmark		
			2
National journals – referred papers	\checkmark		2
Non referred papers		i	10
Academic articles in reputed	V	0.	19
magazines/news papers	1		
Books	V	(FXOIR)	02
Any other (specify and	THE REAL PROPERTY OF		04
indicate)college magazine			

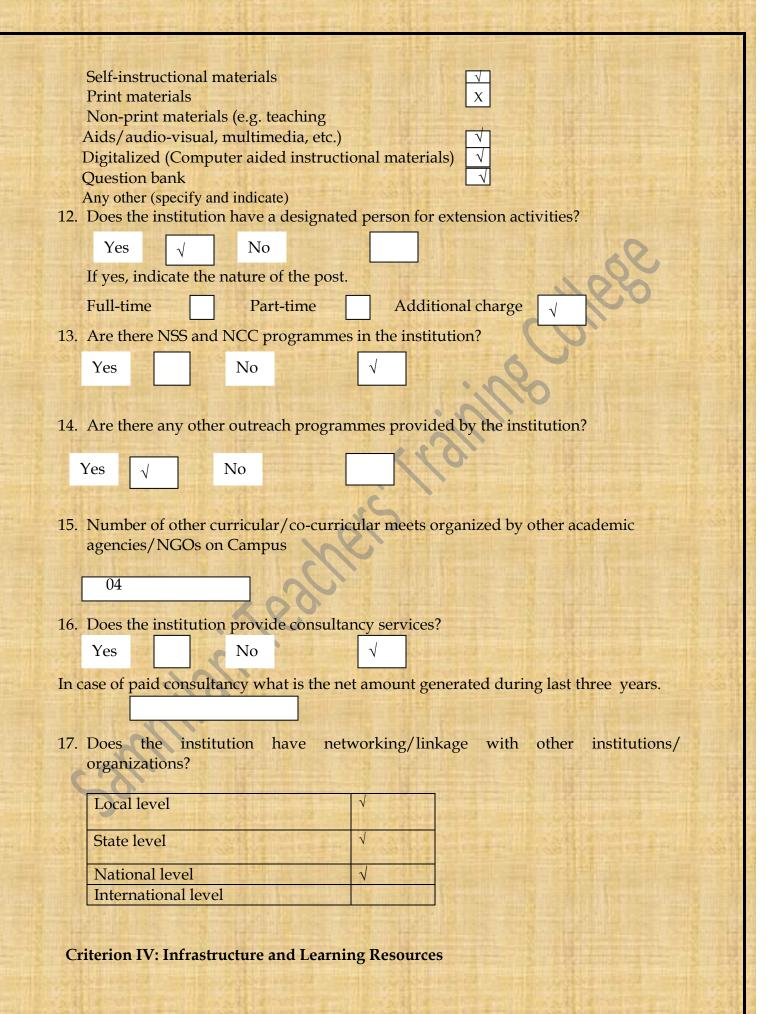
9. Are there awards, recognition, patents etc received by the faculty?



10. Number of papers presented by the faculty and students (during last five years):

	Faculty	Studen	ts
National seminars	12	4	
International seminars	2		
Any other academic forum	12	1	
(Appual conference of AICTA & CDCM)			

- (Annual conference of AISTA & CPSM)
- What types of instructional materials have been developed by the institution? (Mark ✓' for yes and X' for No.)



1. Built-up Area (in sq. mts.)

4542.585080

2. Are the following laboratories been established as per NCTE Norms?

a)	Methods lab	Yes √	No
b)	Psychology lab	Yes √	No
c)	Science Lab(s)	Yes↓	No
d)	Education Technology lab	Yes √	No
e) f)	Computer lab Workshop for preparing	Yes	No 🗌
	teaching aids	Yes√	No

- How many Computer terminals are available with the institution? 3.
- 4. What is the Budget allotted for computers (purchase and maintenance) during the previous academic year?

95000

15

5. What is the Amount spent on maintenance of computer facilities during the

previous academic year?

15,930

What is the Amount spent on maintenance and upgrading of laboratory facilities 6. during the previous academic year?

82080

7. What is the Budget allocated for campus expansion (building) and upkeep for the current academic session/financial year?

1

450000

8. Has the institution developed computer-aided learning packages?

No

	Yes				No								
9.	Total 1	nun	nber o	of pos	sts sand	ction	ed			Open		Reser	ved
										М	F	M	F
						T	Teachi	ing					
						ľ	Non-te	eacl	hing				
											115		P.F.

10.	Total number of posts	vacant	Ope	n	R	eser	ved	AND DECK	
			M		F	М	F		
		Teaching						The second	
		Non-teaching							
			A MILES	0110	1 2 2	0		al around	
11	a Number of regular	and norman and too show		2.00	n D	0000	hou	The second	
11.	And a performance of the second second	and permanent teachers	1.1	-	n R	1			
	(Gender-wise)		N	Λ	F	M		F O	
		Lecturers	s 0	5	02			0)
			N	Л	F	M	r T	FRO	
				1	1.	10.			
		Readers							
	No. of the second	Property and the second	N	1	F	M		F	
		Professor	- Bert			+	+		
	h Number of terror		1.151	10	- 1	011	ical	Politica	
	b. Number of tempora	ary/ad-hoc/part-time te				er-w			
			Ope					Concernant Service	
			M	1	F	M	F	1	
		Lecturers	5 04	1	05				
		(5)					27		
			N.	1	F	M	F		
		Readers							
		5		r	Б				
		(00)	N.	L	F	M	F		
		Professor	rs						
	5		Sec. 141					AND THE R	
	c. Number of teachers f	rom Same state		16			20	AL ADVIN	
	10	Other states	1				10		
	di						-		
1157	201								
12.	Teacher student ratio	(program-wise)					-		
	Programme	Teacher student							
		ratio						State and and	
	D.Ed.	ALCONTRA PROFILE STATE							
	B.Ed.	1:7	Lat						
	M.Ed. (Full Time)								
	M.Ed. (Part Time)	AT LE							
	第二、第二、第二、第二、第二、第二、第二、第二、第二、第二、第二、第二、第二、第		1 de la						
13.	a. Non-teaching staff	Statistic Constant and	Ope	n	R	eser	ved		
		The second second	Μ	F		M	F		

				jeilo	al a			
			Permanent	and the		Ser.	Surger 1	
				5				
			Temporary					
	Se like of the	1 2 2 2 2		М	F	М	F	
	b. Technical As	sistants	Permanent	3				
				М	F	М	F	
			Temporary					.0
14.	Ratio of Teachi	ng – non-te	eaching staff	Contraction of the	H.E.			1000
	2:1							llon
15.			laries of teaching	faculty	duri	ing th	ne pre	evious acade
	session (% of to	otal expend	iture)			6	V	
	33.145				.,	()	0	
16.	Is there an advi	isory comn	nittee for the librar	y?	0	1,		
	Yes 🗸	No		52	1,			
17.	Working hours	of the Libi	rary		LU-Y			
	On working da	ys	10/1	6 hrs				
	On holidays							
	During examin	ations	N.					
18.	Does the library	y have an O	Open access facility					
	Yes √	No						
				AL AL				
19.	Total collection	of the follo	owing in the librar	y				
	a. Books		Contraction of the	2875	5			
	- Textbooks			2607	7			
	- Reference b	pooks		268				
	b. Magazines	1 2 2 2 2		13	3			
	e. Journals subs	scribed						
				F	52			
	- Indian jou						THE REAL PROPERTY OF	
	- Indian jou							
	- Foreign jo	urnals						
	P AVI I AND A DESCRIPTION OF A	urnals d journals			00			

[신부] 영향 등 등 수 원 등 등 등 등 등 수 있는 것 문	전 생각 이 아프 그는 것이 된 것이 있다.
h. E-information resources	
- Online journals/e-journals	01
- CDs/ DVDs	125
- Databases	04
- Video Cassettes	23
- Audio Cassettes	
20. Mention the	.0
Total carpet area of the Library (in sq. mts.)	47.35 sq.mts
Seating capacity of the Reading room	30
21. Status of automation of Library	
Yet to intimate Partially automated	
Fully automated	
22. Which of the following services/facilities are p	rovided in the library?
Circulation	
Clipping	
Bibliographic compilation	
Reference	
Information display and notification	
Book Bank	
Photocopying	
Computer and Printer	
Internet	
Online access facility	
Inter-library borrowing	
Power back up	
User orientation / information literacy	
Any other (please specify and indicate)	
23. Are students allowed to retain books for exami	inations?
Yes √ No	
24. Furnish information on the following	

Average number of books issued/returned per day 80									
Maximum number of days books are permitted to be retained									
by students	G-12 & SC ST, PH- 12								
by faculty	30 Days								
Maximum number of books permitted for issue		TANK AND AND A							
for students		02							
for faculty		04	2,						
Average number of users who visited/consulted	l per month	80							
Ratio of library books (excluding textbooks and l	book bank	210							
facility)to the number of students enrolled		1:20							
2月4月5日,1999年,199			ALC: NO.						

- 25. What is the percentage of library budget in relation to total budget of the institution 1.28%
- 26. Provide the number of books/ journals/ periodicals that have been added to the library during the last three years and their cost.

		I		П	III		
	Number	Total cost	Number	Total cost	Number	Total cost	
of the second second second	Ser Die	(in Rs.)	Stan fact	(in Rs.)	an here	(in Rs.)	
Text books	200	10135	300	20490	400	158333	
Other books	NC		2 Land				
Journals/	8	2500	3	3000	2	1700	
Periodicals		ling and					
Any others	State Part		July Com		12 Section	I State	
specify and					Lan Land		
indicate				and the second			
(Additional rows/co	lumns may b	e inserted as per	r requirement)			

Criterion V: Student Support and Progression

1. Programme wise "dropout rate" for the last three batches

Programmes	Year 1	Year 2	Year 3
D.Ed.			
B.Ed.	8	4	3

M.Ed. (Full Time)	
M.Ed. (Part	
Time)	

2. Does the Institution have the tutor-ward/or any similar mentoring system?

If yes, how many students are under the care of a mentor/tutor? 1:10

3. Does the institution offer Remedial instruction?

A

Yes √ No

 $\sqrt{}$

Yes

4. Does the institution offer Bridge courses?

No

No √ Yes

5. Examination Results during past three years (provide year wise data)

	11			PG	27	M. Phil			
	Ι	II	III	Ι	И	III	Ι	II	III
Pass percentage	100%	99.1	99	~	5				
Number of first classes	106	103	98	Y,					
Number of distinctions		S	5					S. HIT	
Exemplary performances	1 st in		in the second		5 S		T S 13	To Cart	
(Gold Medal and university ranks)	C. U.					기비			

6. Number of students who have passed competitive examinations during the last three years (provide year wise data)

ar wise data)	Ι	II	III
NET	2		
SLET/SET			
ny other (specify and indicate)		05	

 Mention the number of students who have received financial aid during the past three years.

Financial Aid	I	II	III
Merit Scholarship	In the second second	attorn and	
Merit-cum-means			
scholarship			
Fee concession			1
Loan facilities			,/0
Any other specify and	Backward class		
indicate	stipend		(),

(Additional rows may be inserted as per requirement)

8. Is there a Health Centre available in the campus of the institution?

Yes		No
-----	--	----

•

9. Does the institution provide Residential accommodation for:

					Faculty	Yes		N	Io	\checkmark	
					Non-teaching staff	Yes		N	Io		
					S'						
0. I	Does th	e in	stitutic	n pr	ovide Hostel facility for its	stude	nts?				
	Yes		No	\checkmark							
I	f yes, n	um	ber of s	stude	nts residing in hostels						
-	tin.,		111	2	Men					14	t
	2	2	1.		Women						
1. I	Does th	e in	stitutic	n pr	ovide indoor and outdoor s	sports	faci	litie	es?		
1	20.				Sports fields	Ye	es	\checkmark	No		
					Indoor sports facilities	Y	es		No		
					Gymnasium	Ye	es		No	1	\checkmark
2. <i>I</i>	Availab	oility	y of res	t roo	ns for Women						
	Yes	\checkmark	No								


13. Availability of rest rooms for men

Yes \sqrt{No}

14. Is there transport facility available?



15. Does the Institution obtain feedback from students on their campus experience?



16. Give information on the Cultural Events (Last year data) in which the institution participated/organized.

		Organized		Pa	articipate	ed
	Yes	No	Number	Yes	No	Number
Inter-collegiate				\checkmark	U	02
Inter-university				130		
National				V		02
Any other (specify and indicate)Physically challenged day			lei	> 1		

(Excluding college day celebration)

17. Give details of the participation of students during the past year at the university, state, regional, national and international sports meets.

A1.	Participation of students	Outcome
10	(Numbers)	(Medal achievers)
State	AND DESCRIPTION OF SOME	
Regional		
National	01	II Position
International		
8 Does the institution k	ave an active Alumni Associa	tion?

18. Does th stitution have an active Alumni Association:

Yes

No

 $\sqrt{}$

If yes, give the year of establishment

2007

19. Does the institution have a Student Association/Council?

No

Yes

20. Does the institution regularly publish a college magazine?

No

No

- Yes

21. Does the institution publish its updated prospectus annually?

- Yes

22. Give the details on the progression of the students to employment/further study (Give percentage) for last three years

	Year 1	Year 2	Year 3
	(%)	(%)	(%)
Higher studies	10	12	15
Employment (Total)	10	8	6
Teaching	2	1	1
Non teaching	1	1	2

No

23. Is there a placement cell in the institution?

Yes

If yes, how many students were employed through placement cell during the past three years.

1	2 2	3
1	1	1

24. Does the institution provide the following guidance and counselling services to students?

Yes No

- Academic guidance and Counseling
- Personal Counseling

Career Counsel	ing
Governance and	Leadership

V		
	-	

Criterion VI:

1. Does the institution have a functional Internal Quality Assurance Cell (IQAC) or any other similar body/committee

-	1	
1000		

2. Frequency of meetings of Academic and Administrative Bodies: (last year)

Governing Body/management	4
Staff council	4+2
IQAC/or any other similar body/committee	4
	1
Internal Administrative Bodies contributing to quality improvement	2
of the institutional processes. (mention only for three most important	(\bigcirc)
bodies) Mentor group for academic improvement of the staff	30

3. What are the Welfare Schemes available for the teaching and non-teaching staff of the institution?

Loan facility	Yes	 No	
Medical assistance	Yes	 No	
Insurance	Yes	No	\checkmark
Other (specify and indicate)	Yes	No	\checkmark

- 4. Number of career development programmes made available for non-teaching staff during the last three years
 - 03
- 5. Furnish the following details for the past three years
 - a. Number of teachers who have availed the Faculty Improvement Program of the UGC/NCTE or any other recognized organisation

b. Number of teachers who were sponsored for professional development programmes by the institution

National

LUCE ST T	2.5.7.1.7	

International

c. Number of faculty development programmes organized by the Institution:

d. Number of Seminars/ workshops/symposia on Curricular development,

1

Teaching-learning, Assessment, etc. organised by the institution

0

- e. Research development programmes attended by the faculty
- f. Invited/endowment lectures at the institution
 - Any other areas (specify the programme and indicate)
- 6. How does the institution monitor the performance of the teaching and non-teaching staff?
 - a. Self-appraisal

07

03

b. Student assessment of faculty performance

c. Expert assessment of faculty performance

d. Combination of one or more of the above

e. Any other (specify and indicate)

Yes	$\sqrt{2}$	No
Yes	$\sqrt{2}$	No
Yes	$\sqrt{2}$	No
Yes		No
Yes		No

7. Are the faculty assigned additional administrative work?

Yes √ No

If yes, give the number of hours spent by the faculty per week

- 8 HRS
- 8. Provide the income received under various heads of the account by the institution for previous academic session

Grant-in-aid	N.A
Fees	5633050.00
Donation	N.A
Self-funded courses	N.A

Any other (specify and indicate)

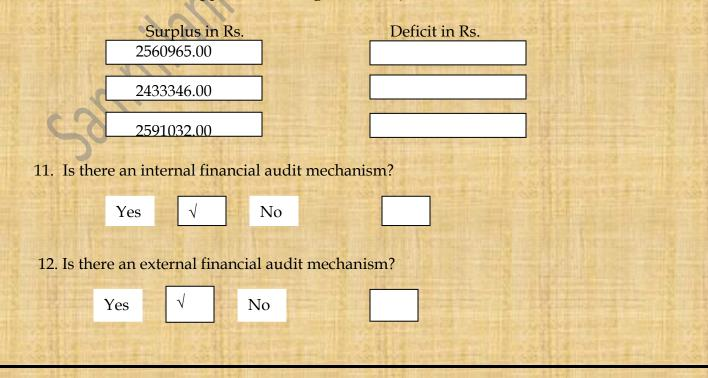
12000 From IGNOU Study centre

as electricity charge

9. Expenditure statement (for last two years)

	Year 1	Year2
Total sanctioned Budget	53,50,000	70,83,500
% spent on the salary of faculty	29.38	22.45
% spent on the salary of non-teaching employees	8.36	7
% spent on books and journals	0.29	0.22
% spent on developmental activities (expansion of	14	100
building)		100
% spent on telephone, electricity and water	4	3.1
% spent on maintenance of building, sports facilities,	0.5	2.1
hostels, residential complex and student amenities,	6	
etc.	22	
% spent on maintenance of equipment, teaching aids,	9	7
contingency etc.		
% spent on research and scholarship (seminars,	0.1	0.05
conferences, faculty development programs, faculty		State and the
exchange, etc.)		al account of
% spent on travel	0.4	0.5
Any other (specify and indicate)		
Total expenditure incurred	4457723	2855686

10. Specify the institutions surplus/deficit budget during the last three years? (specify the amount in the applicable boxes given below)



13. ICT/Technology supported activities/units of the institution:

Administration	Yes	\checkmark	No	
Finance	Yes	\checkmark	No	
Student Records	Yes	\checkmark	No	
Career Counseling	Yes		No √	
Aptitude Testing	Yes	\checkmark	No	
Examinations/Evaluation/	Yes	1	No	
Assessment	Yes		No	
	-			
other (specify and indicate)	Yes		No	

14. Does the institution have an efficient internal co-ordinating and monitoring mechanism?

Yes

Any

 $\sqrt{}$

 $\sqrt{}$

No

No

No

15. Does the institution have an inbuilt mechanism to check the work efficiency of the non-teaching staff?

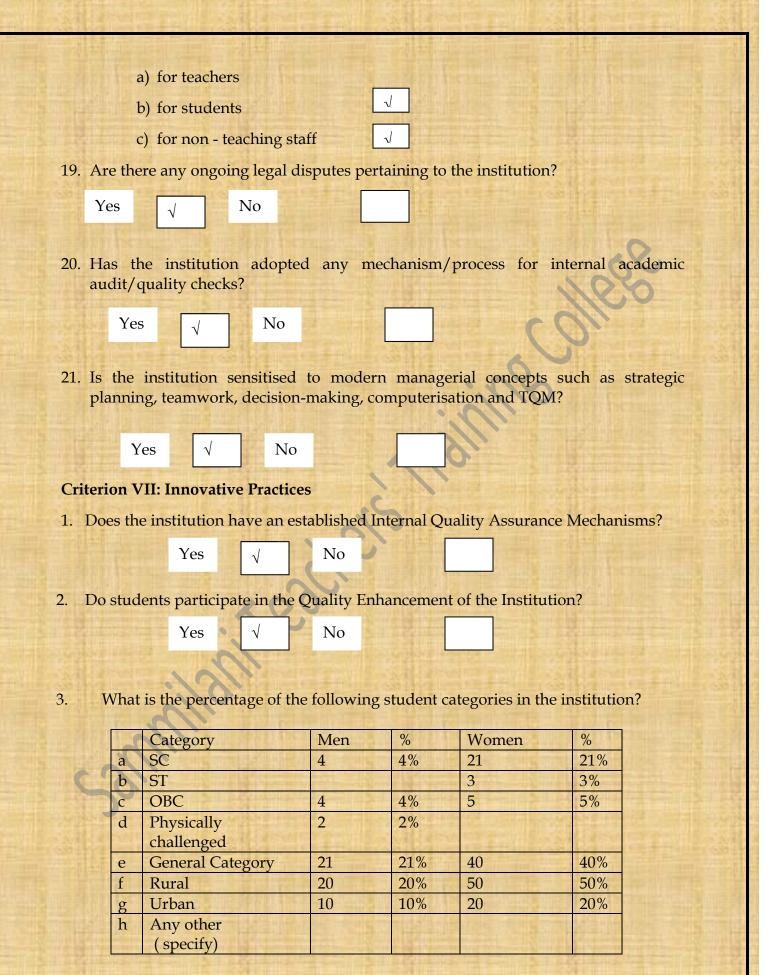
Yes

16. Are all the decisions taken by the institution during the last three years approved by a competent authority?

 $\sqrt{}$

Yes

- 17. Does the institution have the freedom and the resources to appoint and pay temporary/ ad hoc / guest teaching staff?
 - Yes √ No
- 18. Is a grievance redressal mechanism in vogue in the institution?



What is the percentage of the staff in the following category ? 4.

	Category	Teaching staff	%	Non-teaching staff	%
a	SC				
b	ST	State State			
С	OBC	1	NITC)	3	
d	Women	5			
е	Physically challenged	1		2	1.184
f	General Category	9	here	4	
g	Any other (specify)			6	5

5. What is the percentage incremental academic growth of the students for the last two batches?

Category	At Admission		On completion of the	
			course	
I THE REAL PROPERTY AND INCOME.	Batch I	Batch II	Batch I	Batch II
• SC	23	24	22	22
• ST	01	02	01	2
• OBC	06	06	06	06
Physically challenged	1	1	1	1
General Category	74	73	71	72
Rural	70	60	70	60
• Urban	30	40	30	40
Any other (specify)		AUT DE LE		STITLES INCOME.